

Rendering, Shaders, & Textures in Maya





Main Components

• Renderers

- Panels, Maya software, Mental ray, etc
- Shaders (Materials) surface properties
 - Lambert, Blinn, etc

• Texture Maps & UV Coordinates

- Images or procedurally generated
- Lights
 - Point, Directional, Spot


• Quality

– Anti-aliasing

Renderers


A renderer is the *computational engine*: It takes the entirety of the parameters (modeling, lighting, animation, ...) and generates the 2D image.

- Maya Panels: low quality, very fast, intended for interaction with user.
 - Options: wireframe, shaded, etc
- Maya Software: high quality
 - Scanline (no reflections or refractions)
 - Can turn on <u>Ray Tracing</u> (for reflections and refractions)



Renderers (cont)

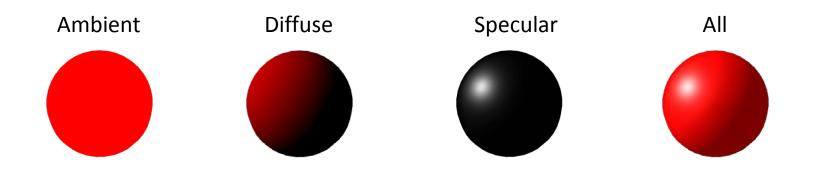
- Mental Ray: professional quality, very slow!
 - Uses both Scanline and Ray Tracing
 - Indirect Lighting:
 - Global Illumination (GI) for capturing indirect lighting.
 - Final Gathering (FG) more subtle indirect lighting effects.
 - Caustics
 - Ambient Occlusion (AO) (requires special mental ray shaders and settings)



Shaders (Materials)


Defines surface properties. Determines color and <u>light & surfaces interactions</u>.

- Types: Blinn, Lambert, Phong, mia_material, etc
- Material properties (diffuse, ambient, transparency, etc)
- Properties can be constant or map to a texture.



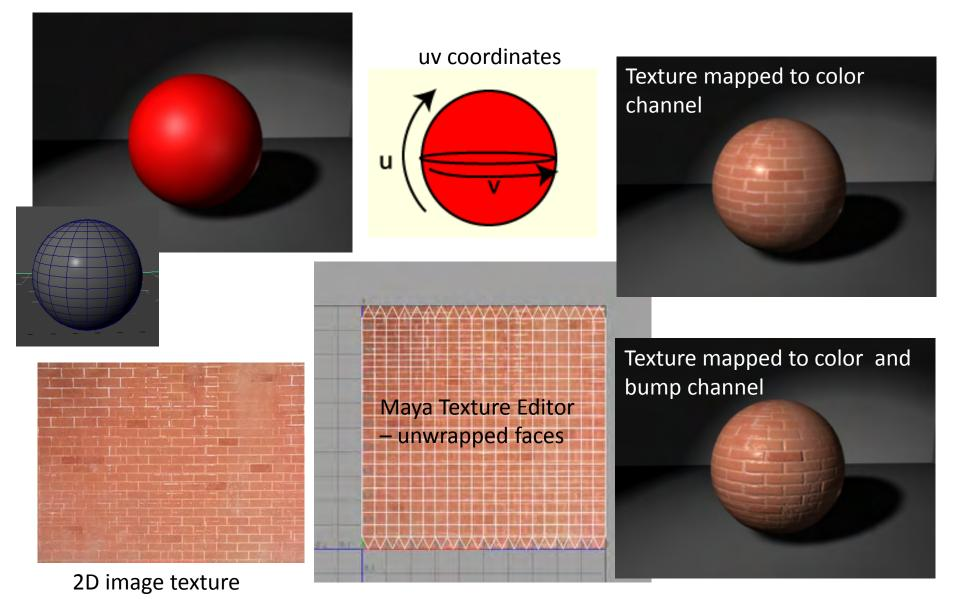
Texture Maps and UV Coordinates

- Default surface properties (diffuse, transparency, bump, etc) are constant for all points on a given surface.
- Textures make it possible for properties to vary across a given surface.
- Textures are
 - 2D images, e.g. jpg, photoshop files
 - 2D or 3D procedural textures, e.g. fractal, wood, marble
- Mapping
 - Textures are "wrapped" or mapped around surface.



- UV coordinates determine how textures are mapped.

2D Texture Mapped to Sphere



Anti-Aliasing

- <u>Aliasing</u>
 - "jaggies" caused by under sampling.
- Anti-aliasing techniques.

- Pixel color is sampled at multiple points and then averaged
- In Maya Software Renderer, "Production Quality" applies anti-aliasing techniques to smooth out images.



Shadows

- Associated with a light.
- Depth-mapped




- Faster, lower quality but often just fine.
- May be easier to produce softer shadows
- Ray Traced
 - Slower, higher quality
 - Can be used with transparent or refractive surfaces

Depth Mapped Shadows

- Sharp: high resolution, small filter size
- Soft: lower resolution, larger filter size





Ray Traced Shadows

- Must turn on Ray-Tracing in Render Settings as well as in the light settings.
- Sharp: O Light Radius, 1 shadow ray
- Soft: non-zero Light Radius, many shadow rays




Light Radius = 0, Shadow Rays = 1



Light Radius = 1, Shadow Rays = 40

Mental Ray Renderer

- Direct Lighting: Scanline and/or Ray Tracing
- Indirect lighting:
 - Global Illumination (GI)
 - Final Gathering (FG)
- Ambient occlusion (AO)
- Caustics



Mental Ray – Global Illumination

Multi-step process:

- Photon Map: Simulate photons bouncing off geometry to create a "photon map"
- Illumination of a surface is based on number and intensity of photons on that surface and value of diffuse coefficient.
- Rendering "Energy" values are averaged and interpolated.

